### Iraq Stock Exchange

<b>Trading Session Sunda</b>	Trading Session Sunday 8/9/2024								
Traded Volume	8,062,266,251								
ISX Index 60	903.96								
Previous ISX Index60	897.86								
Change %	0.68								
Change	6.10								
<b>Listed Companies</b>	103								
<b>Traded Companies</b>	36								
General Assembly Co.	4								
Suspended Co.	9								

Traded Value	2,319,721,833	Traders 757
	• • •	

ISX Index 15 1004.62

Previous ISX Index15 1004.58

Change % 0.004

Change 0.04

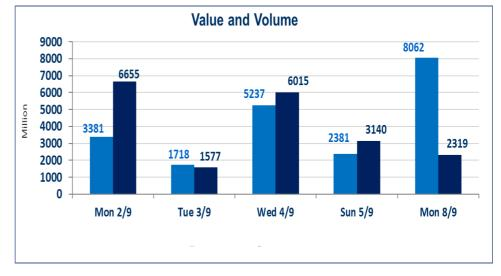
Non Traded Co. 54

High Companies 11

Low Companies 6

Un Listed Companies O 4





**Special Orders** 

AlHikma brokerage Firms (Buy) & (Sell) executed International Cross to Erbil Bank with volume (7,182,000,000) share and value (790,020,000) IQD, on an additional session time after 12 o'clock.

### **Gainers**

Company Name	Closing Price	Change (%)	Traded Volume
<b>Metallic Industries and Bicycles</b>	2.000	8.11	255,000
Iraqi Islamic Bank	1.270	4.96	77,421,882
Baghdad -Iraq Transportation	50.000	4.71	260,000
Iraqi Carton Manufacturies	2.070	4.55	7,595,000
The Light Industries	0.840	3.70	34,000,000

### Losers

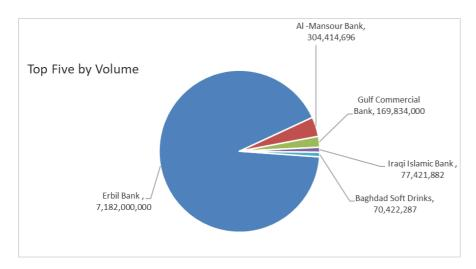
Company Name	Closing Price	Change (%)	Traded Volume
Electronic Industries	0.900	-1.10	1,630,000
Baghdad Soft Drinks	4.130	-0.72	70,422,287
Bank of Baghdad	2.990	-0.33	58,258,836
Iraqi for Seed Production	9.250	-0.32	13,604,343
<b>Asia Cell Telecommunication</b>	10.000	-0.30	10,815,000

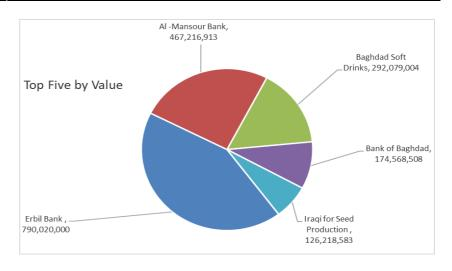
### **Traded Volume**

Company Name	Closing Price	Change (%)	Traded Volume
Erbil Bank	0.110	0.00	7,182,000,000
Al -Mansour Bank	1.540	2.67	304,414,696
Gulf Commercial Bank	0.320	3.23	169,834,000
Iraqi Islamic Bank	1.270	4.96	77,421,882
Baghdad Soft Drinks	4.130	-0.72	70,422,287

### **Traded Value**

Company Name	Closing Price	Change (%)	Traded Value
Erbil Bank	0.110	0.00	790,020,000
Al -Mansour Bank	1.540	2.67	467,216,913
Baghdad Soft Drinks	4.130	-0.72	292,079,004
Bank of Baghdad	2.990	-0.33	174,568,508
Iraqi for Seed Production	9.250	-0.32	126,218,583





# Regular Market Bulletin No (164)

Bank   Bank   BASH   0.300   0.460   42.239.483   35.883.681   Economy Bank   BEFI   0.240   0.240   0.240   0.240   0.240   0.240   0.000   2.6400.000   1.536.000   0.000   0.000   0.000   0.000   0.300   0.320   0.000	Company Name	Code	opening Price	highest price	lowest price	Average price	Prev Average price	Closing Price	prev closing price	change (%)	No.of Trades	Traded Volume	Traded Value		
Bank of Baghdad   BBOB   3.000   3.000   2.990   2.990   2.990   3.000   0.33   53   58,258,836   174,558,508															
Bank of Baghdad   BBOB   3.000   3.000   2.990   2.990   2.990   3.000   0.33   53   58,258,836   174,568,508	Ashur International Bank	<b>BASH</b>	0.300	0.300	0.300	0.300	0.290	0.300	0.300	0.00	8	15,700,000	4,710,000		
Commercial Bank of Iraq   BCO    0.850   0.860   0.840   0.850   0.850   0.850   0.00   46   42,239,483   35,883,661	Bank of Baghdad	<b>BBOB</b>	3.000	3.000	2.990	3.000	2.990	2.990	3.000	-0.33	53	58,258,836	174,568,508		
Economy Bank	Commercial Bank of Irag	BCOI	0.850	0.860	0.840	0.850		0.850	0.850	0.00			35,883,661		
Investment Bank of Iraq   BIB   0.320   0.320   0.320   0.320   0.320   0.320   0.00   4   2.526,594   808,510   Iraqi Islamic Bank   BIB   1.210   1.310   1.210   1.260   1.180   1.270   1.210   4.96   86   77.421,882   97.873,868   Middle East Bank   BIME   0.090   0.090   0.090   0.090   0.090   0.090   0.00   2   10.000,000   900,000   AI - Mansour Bank   BIMS   1.510   1.550   1.510   1.530   1.490   1.550   2.550   2.530   0.79   27   16.490,815   42.015,468   Middle East Bank   BIMS   0.080   0.090   0.080   0.090   0.0			0.240	0.240		0.240	0.240	0.240	0.240		2	6,400,000	1,536,000		
		<b>BGUC</b>			0.320		0.310		0.310		32	169,834,000			
Middle East Bank															
Al-Mansour Bank   BMNS   1.510   1.550   1.510   1.530   1.490   1.540   1.500   2.67   150   304.414.696   467.216.913   National Bank of Irag   BNOI   2.530   2.550   2.530   2.530   2.530   0.79   27   16.490.815   42.015.468   Sumer Commercial Bank   BSUC   0.880   0.990   0.080   0.090   0.090   0.090   0.090   0.090   0.090   0.000   2   10.500.000   940,000   Union Bank of Irag   BUOI   0.340   0.340   0.340   0.340   0.340   0.340   0.340   0.00   2   68.472   23.280   Total Of Banks Sector   414   713,854,778   880,823,088   Telecommunication Sector   414   713,854,778   880,823,088   Telecommunication Sector   47   10.815,000   108.282,546   Total Of Telecommunication   47   10.815,000   108.282,546   Total Of Telecommunication   47   10.815,000   108.282,546   Total Of Insurance   NGIR   0.380   0.000   1   150,000   57,000   Total Of Insurance Sector   1   150,000   57,000   Total Of Insurance Sector   1   150,000   57,000   Total Of Insurance Sector   1   150,000   57,000   Total Of Services Sector   8   260,000   12.620,000   Total Of Services Sector   8   260,000   12.620,000   Total Of Services Sector   1   150,000   12.620,000   Total Of Insurance Sector   1   150,000   12.620,000   Total Of Services Sector   1   150,000   12.620,000   Total Of Services Sector   1   150,000   12.620,000   Total Of Insurance Sector   1   150,000   12.620,000   Total Of Services Sector   1   150,000   12.620,000   10.	Iragi Islamic Bank														
National Bank of Irag   BNOI   2.530   2.560   2.520   2.550   2.530   0.79   27   16.490.815   42.015.468	Middle East Bank	BIME		0.090				0.090	0.090	0.00		10,000,000	900,000		
Sumer Commerical Bank   BSUC   0.880   0.990   0.880   0.990   0.990   0.990   0.990   0.990   0.900   2   10,500,000   940,000   2   23,2280															
Union Bank of Irag   BUOI   0.340   0.340   0.340   0.340   0.340   0.340   0.340   0.340   0.00   2   68.472   23.280		BNOI									27	16,490,815			
Telecommunication   Sector												10,500,000			
Telecommunication   Sector   Sector   Sector   Services   Sector   Services   Sector   Services   Sector   Sector   Services   Sector		BUOI	0.340	0.340	0.340	0.340	0.340	0.340	0.340	0.00					
Asia Cell Telecommunicatid	Total Of Banks Sector										414	713,854,778	880,823,088		
Asia Cell Telecommunicatid		•			Te	lecommur	nication S	ector							
Total Of Telecommunicatid	Asia Cell Telecommunicati	TASC	10.030	10.040				10.000	10.030	-0.30		10,815,000	108,282,546		
Insurance   NGIR   0.380   0	Total Of Telecommunication										47				
Total Of Insurance Sector						Insuran	ce Sector	•							
Total Of Insurance Sector	Gulf Insurance	NGIR	0.380	0.380	0.380	0.380	0.350	0.380	0.380	0.00	1	150.000	57.000		
Services Sector   Services S											1				
Baghdad - Iraq Transportat   SBPT   48.000   50.000   48.000   48.540   47.740   50.000   47.750   4.71   8   260,000   12,620,000		I				Service	es Sector					,	0.1		
Total Of Services Sector	Baghdad -Irag Transportat	SBPT	48,000	50,000	48,000			50.000	47.750	4.71	8	260,000	12.620.000		
Baghdad Soft Drinks   IBSD   4.160   4.160   4.150   4.150   4.190   4.130   4.160   -0.72   121   70,422,287   292,079,004   290   2930   2.930   2.930   2.940   2	Total Of Services Sector		.0.000	00:000	101000	101010		33:333							
Baghdad Soft Drinks   IBSD   4.160   4.160   4.130   4.150   4.190   4.130   4.160   -0.72   121   70.422.287   292.079.004     Iragi Marketing Date   IIDP   2.940   2.940   2.900   2.930   2.930   2.940   2.940   0.00   7   4.255.545   12.487.426     Iragi For Tufted Carpets   IITC   14.800   14.800   14.800   14.800   14.800   14.810   -0.07   1   250.000   3.700.000     Al-Kindi of Veterinary Vaccikt   1.750   1.750   1.750   1.750   1.750   1.750   1.750   1.700   1.750   1.700   1.900   1.990     Al-Mansour Pharmaceutical MAP   2.000   2.000   1.990   1.990   2.000   2.000   2.000   2.000   1.950   3.700.000     Al-Mansour Pharmaceutical MAP   2.000   2.000   1.950   2.000   1.850   2.000   1.850   8.11   2   255.000   509.750     Modern Sewing   IMOS   9.220   9.220   9.200   9.210   8.940   9.200   9.200   0.00   4   222.133   2.046.024     Total Of Industry Sector   158   83.350.895   326.081.202     Baghdad Hotel   HBAG   11.000   11.000   11.000   11.000   10.950   11.000   10.950   0.46   3   389.971   4.289.681     Babylon Hotel   HBAY   101.000   101.000   101.000   101.000   101.000   101.000   101.000   0.00   5   27.037   27.737   27.30.737     Ishtar Hotel   HISH   9.200   9.200   9.200   9.200   9.200   9.200   9.200   9.200   9.200   0.00   2   203.000   2.009.700     National for Tourist Investr HNTI   9.900   9.900   9.900   9.900   9.900   9.900   9.900   0.00   2   203.000   2.009.700     Total Of Hotels Sector   13   970.008   12.250.118     Iragi for Seed Production   AISP   9.300   9.390   9.250   9.280   9.300   9.250   9.280   -0.32   61   13.604.343   126.218.583     Total Of Agriculture Sector   61   13.604.343   126.218.583	Total Of Colvidor Colors	I				Industi	v Sector					200,000	1210201000		
Indextraction   Indextractio	Baghdad Soft Drinks	IBSD	4.160	4.160	4.130			4.130	4.160	-0.72	121	70.422.287	292.079.004		
Iragi For Tuffed Carpets   IITC   14.800   14.800   14.800   14.800   14.800   14.800   14.810   -0.07   1   250,000   3,700,000     Al-Kindi of Veterinary Vacc  KLV   1.750   1.750   1.750   1.750   1.750   1.750   1.700   1.750   1.700   2.94   4   2,400,000   4,200,000     Al-Mansour Pharmaceutica   IMAP   2.000   2.000   2.000   2.000   2.000   2.000   0.00   19   5,545,930   11,058,999     Metallic Industries and Bic IMIB   1.950   2.000   1.950   2.000   1.850   2.000   1.850   8.11   2   255,000   509,750     Modern Sewing   IMOS   9.220   9.220   9.200   9.210   8.940   9.200   9.200   0.00   4   222,133   2,046,024     Total Of Industry Sector   158   83,350,895   326,081,202     Hotels Sector   158   83,350,895   326,081,202     Baghdad Hotel   HBAG   11.000   11.000   11.000   10.950   11.000   10.950   0.46   3   389,971   4,289,681     Babylon Hotel   HBAY   101.000   101.000   101.000   101.000   101.000   101.000   101.000   0.00   5   27,037   2,730,737     Ishtar Hotel   HISH   9.200   9.200   9.200   9.200   9.200   9.200   9.200   0.00   3   350,000   3,220,000     National for Tourist Investr   HNTI   9.900   9.900   9.900   9.900   9.900   9.900   9.900   0.00   2   203,000   2,009,700     Total Of Hotels Sector   Agriculture Sector   13   970.008   12.250.118     Iragi for Seed Production   AISP   9.300   9.390   9.250   9.280   9.300   9.250   9.280   -0.32   61   13.604,343   126,218,583     Total Of Agriculture Sector   61   13.604,343   126,218,583		IIDP	2.940	2.940	2.900	2.930	2.930	2.940		0.00		4.255.545			
Al-Kindi of Veterinary Vacc KLV											1				
Al-Mansour Pharmaceutica   IMAP   2.000   2.000   1.990   1.990   2.000   2.000   2.000   0.00   19   5.545,930   11.058,999				1.750							4				
Metallic Industries and Bic IMIB   1.950   2.000   1.950   2.000   1.850   2.000   1.850   8.11   2   255,000   509,750				2.000		1.990						5,545,930	11,058,999		
Total Of Industry Sector	<b>Metallic Industries and Bic</b>	IMIB	1.950		1.950	2.000	1.850	2.000	1.850	8.11	2	255,000			
Hotels Sector	Modern Sewing	IMOS	9.220	9.220	9.200	9.210	8.940	9.200	9.200	0.00		222,133	2,046,024		
Baghdad Hotel   HBAG   11.000   11.000   11.000   11.000   10.950   11.000   10.950   0.46   3   389,971   4,289,681	Total Of Industry Sector										158	83,350,895	326,081,202		
Babylon Hotel   HBAY   101.000   101.000   101.000   101.000   101.000   101.000   101.000   0.00   5   27,037   2,730,737   1   1   1   1   1   1   1   1   1															
Ishtar Hotel												389,971			
National for Tourist Investr   HNTI   9.900   9.900   9.900   9.900   9.900   9.900   0.00   2   203,000   2,009,700															
Agriculture Sector   Iragi for Seed Production   AISP   9.300   9.390   9.250   9.280   9.300   9.250   9.280   -0.32   61   13,604,343   126,218,583   Total Of Agriculture Sector   61   13,604,343   126,218,583				9.200			9.200		9.200				3,220,000		
Agriculture Sector   Iragi for Seed Production   AISP   9.300   9.390   9.250   9.280   9.300   9.250   9.280   -0.32   61   13,604,343   126,218,583   Total Of Agriculture Sector   61   13,604,343   126,218,583	National for Tourist Investi	HNTI	9.900	9.900	9.900	9.900	9.900	9.900	9.900	0.00		203,000	2,009,700		
Iragi for Seed Production         AISP         9.300         9.390         9.250         9.280         9.250         9.280         -0.32         61         13,604,343         126,218,583           Total Of Agriculture Sector         61         13,604,343         126,218,583	Total Of Hotels Sector					A 12					13	970.008	12.250.118		
Total Of Agriculture Sector 61 13.604.343 126.218.583		AICS.	0.000	0.000	0.050	Agricult	ure Secto	r	0.000	0.00	0.4	40.004.040	400 040 500		
			9.300	9.390	9.250	9.280	9.300	9.250	9.280	-0.32					
Total Of Regular   702   823,005,024   1,466,332,537															
	Total Of Regular										702	823,005,024	1,466,332,537		

# Non Regular Market Bulletin No (163)

Company Name	Code	opening Price	highest price	lowest price	Average price	Prev Average price	Closing Price	prev closing price	change (%)	No.of Trades	Traded Volume	Traded Value
					Banks	s Sector						
Erbil Bank	BERI	0.110	0.110	0.110	0.110	0.110	0.110	0.110	0.00	2	7,182,000,000	790,020,000
Credit Bank	BROI	0.850	0.850	0.850	0.850	0.850	0.850	0.850	0.00	2	5,000,000	4,250,000
Total Of Banks Sector										4	7,187,000,000	794,270,000
					Service	es Sector						
Al-Ameen Estate Investme	SAEI	2.060	2.060	2.060	2.060	2.060	2.060	2.060	0.00	1	482	993
Total Of Services Sector										1	482	993
			•	•		ry Sector	•	•	•	•		
<b>Baghdad for Packing Mate</b>	IBPM	2.800	2.800	2.800	2.800	2.800	2.800	2.800	0.00	1	460,845	1,290,366
Fallujah for construction M	IFCM	3.350	3.350	3.350	3.350	3.350	3.350	3.350	0.00	6	1,250,000	4,187,500
Total Of Industry Sector			•	•		•	•	•		7	1,710,845	5,477,866
Total of Non Regular										12	7,188,711,327	799,748,859

# **Undisclosed Platform Companies Bulletin (164)**

						-			. ,			
Company Name	Code	opening Price	highest price	lowest price	Average price	Prev Average price	Closing Price	prev closing price	change (%)	No.of Trades	Traded Volume	Traded Value
					Indust	ry Sector		-				
Electronic Industries	IELI	0.910	0.910	0.900	0.900	0.910	0.900	0.910	-1.10	3	1,630,000	1,473,300
	IHLI	1.120	1.130	1.120	1.120	1.110	1.130	1.120	0.89	8	7,324,900	8,227,137
Iragi Carton Manufacturies	IICM	2.000	2.070	2.000	2.000	1.980	2.070	1.980	4.55	12	7,595,000	15,225,000
The Light Industries	ITLI	0.840	0.850	0.830	0.840	0.810	0.840	0.810	3.70	20	34,000,000	28,715,000
Total Of Industry Sector										43	50,549,900	53,640,437
Total ofUndisclosed										43	50,549,900	53,640,437
<b>Grand Total</b>										757	8,062,266,251	2,319,721,833

Irao	Stock	Exchang	e non	trading	compa	anies o	n Sundav	/ 8/9/2024
	010011	-Aonang	0	ti daiii g	00111PC	411100 O	ii Gailaaj	OIOILUL I

Company Names	Code	Previous Average Price	Closing Price
Ba	nking Sector		
Asia Al Iraq Islamic Bank	BAIB	0.900	0.900
National Islamic Bank	BNAI	0.570	0.570
Al-Taif Islamic Bank	BTIB	0.780	0.780
Mosul Bank For Investment	BMFI	0.180	0.180
Cihan Islamic Bank	BCIH	2.030	2.030
Elaf Islamic Bank	BELF	0.400	0.400
Telecom	munication Se	ector	
Al-Khatem Telecoms	TZNI	2.440	2.440
Ins	urance Sector		
Al-Ameen for Insurance	NAME	0.610	0.610
Inc	lustry Sector	•	
Ready Made Clothes	IRMC	3.300	3.300
Iraqi Engineering Works	IIEW	4.000	4.000
Al -Khazer Road for Construction Mate	rIKHC	2.200	2.200
	rvices Sector		
Kharkh Tour Amuzement City	SKTA	4.100	4.100
Al-Mosul for funfairs	SMOF	8.400	8.400
Mamoura Realestate Investment	SMRI	5.620	5.550
Al-Nukhba for construction	SNUC	0.750	0.750
Rehab Karbala	HKAR	0.500	0.500
	otels Sector		
Tourist Village of Mosul dam	HTVM	11.000	11.000
Al-Mansour Hotel	HMAN	40.000	40.000
Al-Sadeer Hotel	HSAD	28.750	28.750
Agri	culture Secto		
Al-Ahlyia agricultural production	AAHP	0.930	0.930
Middle East for Production- Fish	AMEF	7.490	7.490
Agricultural Products Meat	AIPM	5.000	5.000
Iraqi Agricultural Products	AIRP	20.000	20.000
Babil Animal&vegetable Products	ABAP	1.000	1.000
Company Names	Code	Previous Average Price	Closing Price
	anks Sector		
World Islamic Bank	BWOR	1.000	1.000
International Development Bank Al-Qurtas Islamic Bank	BIDB BQUR	1.000 1.000	1.000 1.000
Arabiya Islamic Bank	BAAI	1.000	1.000
Al- Qabidh Islamic Bank	BQAB	0.240	0.240
AL- Mashreq al-Arabi Islamic Bank	BAMS	0.750	0.750
Trust International Islamic Bank Al Janoob Islamic Bank Investment	BTRU BJAB	0.750 1.000	0.750 1.000
Region Trade Bank	BRTB	1.000	1.000

Ameen Al Iraq Islamic Bank	BAME	1.000	1.000	
Al Anssari Islamic Bank	BANS	1.000	1.000	
Trans Iraq Bank for Investment	BTRI	0.520	0.520	
International Islamic Bank	BINT	0.340	0.340	
Al Mustashar Bank	BMUI	1.000	1.000	
Iraq Noor Islamic Bank	BINI	0.500	0.500	
	urance Sector			
Al -Hamraa Insurance	NHAM	0.750	0.750	
Inve	stment Sector	r		
AL-Wiaam for Financial Investment	VWIF	0.280	0.280	
Al-Ameen for Financial Investment	VAMF	1.000	1.000	
Se	rvices Sector			
Ibdaa Al-Sharq Al-Awsat	SIBD	1.000	1.000	
Ind	ustry Sector			
Modern chemical industries	IMCI	100.000	100.000	
National Furniture Industries	IHFI	2.000	2.000	
	otels Sector	00.500	00 500	
Ashour Hotel	HASH	23.500	23.500	
Agriculture Sector  Al-Ribas for Poultry and Fodder   AREB   — — —				
A RIBUS TOT I GUILT Y ATTA I GUACT	AILE	Previous Average		
Company Names	Code	Price Price	Closing Price	
	anla Castan	FIICE		
	anks Sector		0.000	
Babylon Bank	BBAY	0.060	0.060	
Investment Sector				
AL- Batek Investment	VBAT	0.390	0.390	
Services Sector				
AL-Badia for General Trans	SBAG	0.560	0.560	
General Transportation		0.050	0.950	
Industry Sector				
Ind	SIGT ustry Sector	0.950	0.950	
	ustry Sector	0.950	0.950	
Modern Construction Materials				
Modern Construction Materials H	ustry Sector IMCM otels Sector	0.490	0.490	
Modern Construction Materials  Here Palestine Hotel	IMCM otels Sector HPAL	0.490		
Modern Construction Materials  Here Palestine Hotel	ustry Sector IMCM otels Sector	0.490 19.000	0.490	

### Iraq Stock Exchange Non Iraqis' Bulletin Sunday Sep 8 2024 Regular Market



#### Non Iraqi Trading of Regular Market (Buy)

. 0 0	· • • • • • • • • • • • • • • • • • • •			
Company Names	Code	No.of trades	Traded Shares	<b>Trading Volume</b>
	Ва	anks Sector		
Al-Mansour Bank	BMNS	2	4,000,000	6,120,000
Total Bank sector		2	4,000,000	6,120,000
	Telecom	munication Sector		
Asia cell	TASC	13	4,500,000	45,000,000
Total Telecommunication sector	•	13	4,500,000	45,000,000
Grand Total		15	8,500,000	51,120,000

### Non Iraqi Trading of Regular Market (Sell)

Tron made trading of troganal manter (com)				
Company Names	Code	No.of trades	Traded Shares	Trading
Banks Sector				
Bank Of Baghdad	BBOB	5	5,500,000	16,500,000
National Bank Of Iraq	BNOI	3	1,000,000	2,540,000
Al-Mansour Bank	BMNS	12	16,500,000	25,450,000
Total Bank sector		20	23,000,000	44,490,000
Grand Total		20	23,000,000	44,490,000

### Iraq Stock Exchange Sunday 8/9/2024



# Not Trading Bonds Bulletin

Bond type	Publish type	Code	last trading price	immortilize date
Banaa Bonds / million ID	First	CB10	1030000	12/10/2025
Banaa Bonds / million ID	second	CB20	964981	19/12/2025
Amara Bonds /500 thousand	First	CB25		10/09/2025
Amara Bonds /Million ID	First	CB30	984000	10/09/2027
Amara Bonds /500 thousand	Second	CB35		
Amara Bonds /Million ID	Second	CB40		
Amara Bonds /500 thousand	Third	CB45		
Amara Bonds /Million ID	Third	CB50		

# Iraq Stock Exchange Sunday 8/9/2024



# **Not Trading OTC**

Company Name	Code	Previous Average price
Rabee Securities	FRSE	
Karmal Brokerage	FKSX	

# Iraq Stock Exchange Suspended Companies

Al-Rajih Islamic Bank (BRAJ)	19/09/2021	The trading suspended for not produce the Annual disclosure for 2020 at closing price (1.000) ID.
North Bank (BNOR)	31/10/2022	The trading suspended by ISC decision at closing price (0.070) ID.
Zain Al-Iraq Islamic Bank	11/08/2024	The trading suspended by ISC decision at closing price (0.340) ID. Because the bank under guardianship
<b>Bain Al-Nahrain Financial Investmer</b>	26/08/2024	The trading suspended by ISC decision at closing price (0.900) ID.
Al-Zawraa for Finanical Investment(	26/08/2024	The trading suspended by ISC decision at closing price (0.180) ID.
Alkhair for financial Investment(VKF	26/08/2024	The trading suspended by ISC decision at closing price (0.220) ID.
National Chemical &Plastic(INCP)	04/09/2024	The trading suspended by ISC decision fornot produce the annual disclosure for 2023 at closing price (1.750) ID.
Kurdistan International Bank (BKUI)	04/09/2024	The trading suspended by ISC decision fornot produce the annual disclosure for 2023 at closing price (1.000) ID.
United Bank (BUND)	04/09/2024	The trading suspended by ISC decision fornot produce the annual disclosure for 2023 at closing price (0.070) ID.

Iraq Stock Excl	nange News of listed companies Sunday 8/9/2024
Companies News	
Baghdad Soft Drinks (IBSD)	General Assembly Meeting will be hold on Thursday 12/9/2024 at the Babylon Hotel to discuss financial statement of 2023, cash dividend . Trading has been suspend on Monday 9/9/2024.
Iraqi for Seed Production (AISP)	General Assembly Meeting will be hold on Satruday 14/9/2024 at the Baghdad Hall, Al Yarmook club to increasing in company capital from (20) billion to (26) billion according to spilt shares. Trading has been suspend on Tuesday 10/9/2024.
Modern Sewing (IMOS)	General Assembly Meeting will be hold on Tuesday 24/9/2024 at the company to discuss financial statement of 2023, cash dividend . Trading has been suspend on Thursday 19/9/2024 .
Al-Ameen Estate Investment(SAEI)	General Assembly Meeting will be hold on Tuesday 1/10/2024 at the Al yarmook, Alyarmook Al yarmook Hotel to discuss financial statement of 2023, elect new five board of Administration, surplus for distribution. Trading has been suspend on Thursday 26/9/2024.
Al-Zawraa for Finanical Investment(\	General Assembly Meeting will be hold on Monday 7/10/2024 at the company to discuss financial statement of 2023, discuss the deficit . The company suspended by the ISC decision in 26/8/2024.
The Light Industries (ITLI)	General Assembly Meeting will be hold on Thursday 10/10/2024 at the company to discuss financial statement of 2017,2018 ,elect new four board of Administration . Trading has been suspend on Monday 7/10/2024 .
Ameen Al Iraq Islamic Bank (BAME)	General Assembly Meeting will be hold on Tuesday 15/10/2024 at the companyl to discuss financial statement of 2023, cash dividend, increasing in company capital according to subscription. Trading has been suspend on Thursday 10/10/2024.
Rehab Karbala (HKAR)	General Assembly Meeting will be hold on Sunday 20/10/2024 at the AlAtta Islamic Bank hall to discuss financial statement of 2023, treat the deficit. Trading has been suspend on Tuesday 15/10/2024.
Al-Taif Islamic Bank (BTIB)	General Assembly Meeting will be hold on Tuesday 12/11/2024 at the company to discuss increasing in bank capital from (250) billion to (300) billion according to subscription . Trading has been suspend on Thursday 7/11/2024 .
out of trading	
Iraqi Land Transport (SILT)	General Assembly Meeting will be hold on Wednesday 6/3/2024 at the Trade Ministry VIP Hall to resign the current board of Administration and elect new five board of Administration .Trading has been suspend on Sunday 3/3/2024.
Alahliya For Insurance(NAHF)	General Assembly Meeting will be hold on Thursday 29/8/2024 at the company to discuss financial statement of 2023, cash dividend . Trading has been suspend on Monday 26/8/2024.
Dar Al-Salam for Insurance (NDSA)	General Assembly Meeting will be hold on Sunday 8/9/2024 at the company to discuss financial statement of 2023, cash dividend . Trading has been suspend on Tuesday 3/9/2024.
Al Attaa Islamic Bank (BLAD)	General Assembly Meeting will be hold on Tuesday 10/9/2024 at the company to discuss financial statement of 2023, cash dividend and the deficit. Trading has been suspend on Thursday 5/9/2024.