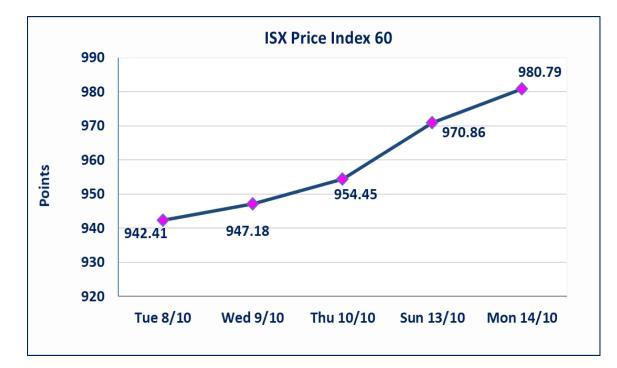
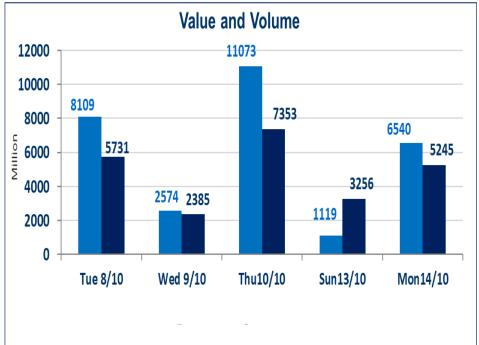
Iraq Stock Exchange

Special Orders

| Trading Session Monday 14/10/2024 | | | | | | | |
|-----------------------------------|---------------|--|--|--|--|--|--|
| Traded Volume | 6,540,985,241 | | | | | | |
| ISX Index 60 | 980.79 | | | | | | |
| Previous ISX Index60 | 970.86 | | | | | | |
| Change % | 1.02 | | | | | | |
| Change | 9.93 | | | | | | |
| Listed Companies | 103 | | | | | | |
| Traded Companies | 42 | | | | | | |
| General Assembly Co. | 8 | | | | | | |
| Suspended Co. | 7 | | | | | | |

| Bulletin No (188) of 202 | الحوراق المالية 24 | سوق العراق ل |
|--------------------------|--------------------|--------------|
| Traded Value | 5,245,549,901 | Traders 937 |
| ISX Index 15 | 1068.10 | |
| Previous ISX Index15 | 1060.47 | |
| Change % | 0.72 | |
| Change | 7.63 | |
| Non Traded Co. | 46 | |
| High Companies | 24 | |
| Low Companies | 5 | |
| Un Listed Companies OT | (4 | |





Alhikma brokerage Firms (Buy) & AlAlAthmar brokerage Firms (Sell) executed private Cross toTrans Iraq Noor Islamic Bank with volume (4,575,000,000) share and value (2,058,750,000) IQD, on an additional session time after 12 o`clock.

Al-Alwiya P.O. 3607 Mobile: 07711211522 - 07270094594 - 07834000034 E-mail: info-isx@isx-iq.net Web site:www.isx-iq.net

Gainers

| Company Name | Closing Price | Change (%) | Traded Volume |
|------------------------------|------------------|------------|---------------|
| Al-Ameen Estate Investment | 2.700 | 12.50 | 7,195,111 |
| Mamoura Realestate Investmen | 5.750 | 9.52 | 400,000 |
| Dar Al-Salam for Insurance | 0.800 | 6.67 | 6,265,000 |
| Iraqi Marketing Date | 3.650 | 4.89 | 1,290,000 |
| Al-Mansour Pharmaceuticals | 2.350 | 4.44 | 9,271,053 |

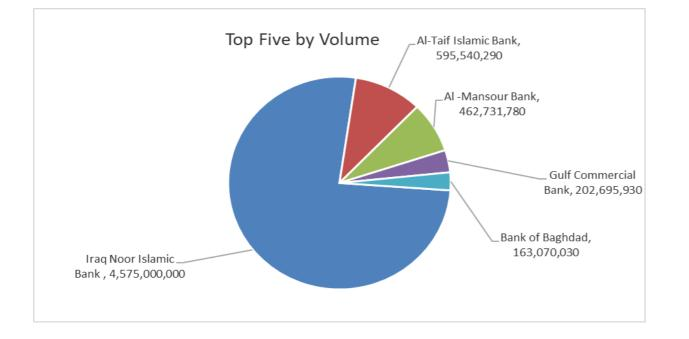
| | Losers | | |
|-------------------------------|---------|--------|---------------|
| Company Name | Closing | Change | Traded Volume |
| luoni Islamia Dank | Price | (%) | 72 726 046 |
| Iraqi Islamic Bank | 1.590 | -3.05 | 72,726,046 |
| Al-Taif Islamic Bank | 0.760 | -2.56 | 595,540,290 |
| Commercial Bank of Iraq | 0.880 | -1.12 | 28,945,354 |
| Iraqi For Tufted Carpets | 15.250 | -0.97 | 18,000 |
| National Furniture Industries | 1.450 | -0.68 | 1,200,000 |

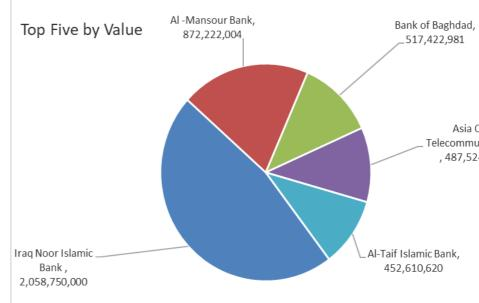
Traded Volume

| Company Name | Closing Price | Change (%) | Traded Volume |
|------------------------|------------------|------------|---------------|
| Iraq Noor Islamic Bank | 0.450 | 0.00 | 4,575,000,000 |
| Al-Taif Islamic Bank | 0.760 | -2.56 | 595,540,290 |
| Al -Mansour Bank | 1.890 | 1.61 | 462,731,780 |
| Gulf Commercial Bank | 0.340 | 3.03 | 202,695,930 |
| Bank of Baghdad | 3.210 | 2.56 | 163,070,030 |

Traded Value

| Company Name | Closing | Change | Traded Value |
|---------------------------|-----------|--------|---------------|
| company Name | Price | (%) | Traded value |
| Iraq Noor Islamic Bank | 0.450 | 0.00 | 2,058,750,000 |
| Al -Mansour Bank | 1.890 | 1.61 | 872,222,004 |
| Bank of Baghdad | 3.210 | 2.56 | 517,422,981 |
| Asia Cell Telecommunicati | on 11.320 | 0.18 | 487,524,841 |
| Al-Taif Islamic Bank | 0.760 | -2.56 | 452,610,620 |





| ime |
|-----|
| 16 |
| 90 |
| 54 |
| |
| 0 |

| 9 |
|---|
| 0 |
| 1 |
| L |
| L |
|) |
| |

Asia Cell _ Telecommunication , 487,524,841

Regular Market Bulletin No (188)

| Company Name Code opening Price highest price lowest price Average price Prev Average price Closing Price prev (s) Change (%) No.of Trades Traded Volume Traded Valume Banks Banks Sector Ashur International Bank BASH 0.300 0.300 0.300 0.300 0.300 0.300 0.300 0.300 0.300 0.300 0.300 0.300 0.300 0.300 0.300 0.300 0.300 0.300 0.300 0.300 0.400 1 24,000 7,200 Bank of Baghdad BBOB 3.130 3.210 3.130 3.170 3.120 3.210 3.130 2.56 134 163,070,030 517,422,50 Cinan Islamic Bank BCIH 2.030 2.030 2.030 2.030 2.030 2.030 2.030 1.12 38 28,945,354 25,482,1 Economy Bank BEFI 0.270 0.260 0.260 0.270 0.260 3.85 |
|--------------------------------------------------------------------------------------------------------------------------------------------------------------------------------------------------------------------------------------------------------------------------------------------------------------------------------------------------------------------------------------------------------------------------------------------------------------------------------------------------------------------------------------------------------------------------------------------------------------------------------------------------------------------------------------------------------------------------------------------------------------------------------------------------------------------------------------------------------------------------------------------------------------------------------------------------------------------------------------------------------------------------------------------------------------------------------------------------------------------------------------------------------------------------------------------------------------------------------------------------------------------------------------------------------------------------------------------|
| Company Name Code Price price price Average price Price price Cosing price Trades Trades Traded Volume Traded Value Ashur International Bank BASH 0.300 0.300 0.300 0.300 0.300 0.300 0.300 0.300 0.300 0.300 0.300 0.300 0.300 0.300 0.300 0.300 0.300 0.300 0.300 0.300 0.300 0.300 0.300 0.300 0.300 0.300 0.300 0.300 0.300 0.300 0.300 0.300 0.300 0.300 0.300 0.300 0.300 0.300 0.300 0.300 0.300 1.500 1.522,50 0.000 1 750,000 1,522,50 0.000 1.522,50 0.000 1 750,000 1,522,50 0.000 1.522,50 0.000 1.522,50 0.000 1.522,50 0.000 0.330 0.340 0.330 0.340 0.330 0.340 0.330 0.340 0.330 <td< td=""></td<> |
| Banks Sector Banks Sector Ashur International Bank BASH 0.300 0.300 0.300 0.300 0.300 0.300 0.300 0.300 0.300 0.300 0.300 0.300 0.300 0.300 0.300 0.300 0.300 0.300 0.300 0.300 0.300 0.300 0.300 0.300 0.300 0.300 0.300 0.300 0.300 0.300 0.300 0.300 0.300 0.300 0.300 0.300 0.300 0.300 0.300 0.300 0.300 0.300 0.300 0.300 0.300 0.300 0.300 0.300 0.300 0.300 0.300 0.300 0.300 0.300 0.300 0.300 0.300 0.300 0.300 0.300 0.300 1.522,50 Commercial Bank of Irag BCOI 0.890 0.880 0.880 0.880 0.880 0.880 0.880 0.300 1.12 38 28,945,354 25,482,11 Investment Bank of Irag BIBI 0.310 0. |
| Ashur International BankBASH0.3000.3000.3000.3000.3000.3000.000124,0007,200Bank of BaghdadBBOB3.1303.2103.1303.1703.1203.2103.1302.56134163,070,030517,422,5Cihan Islamic BankBCIH2.0302.0302.0302.0302.0302.0302.0300.0001750,0001,522,50Commercial Bank of IraqBCOI0.8900.8900.8800.8800.8800.8800.890-1.123828,945,35425,482,1Economy BankBEFI0.2700.2700.2600.2600.2600.2700.2603.85712,946,0003,366,42Gulf Commercial BankBGUC0.3300.3400.3300.3400.3303.0348202,695,93068,916,1Investment Bank of IraqBIB0.3100.3100.3100.3100.3100.3100.3100.3100.300775,000Iraqi Islamic BankBIIB1.6301.6301.5701.5901.6101.5901.640-3.057672,726,046115,550,13Middle East BankBIIME0.0700.0700.0700.0700.0700.0700.0700.00014,823,0673,347,61Kurdistan International Ban IBKUI0.9000.9000.9000.9000.9000.9000.9000.9000.9000.90015,0004,500< |
| Bank of BaghdadBBOB3.1303.2103.1303.1703.1203.2103.1302.56134163,070,030517,422,5Cihan Islamic BankBCIH2.0302.0302.0302.0302.0302.0302.0302.0300.001750,0001,522,50Commercial Bank of IraqBCOI0.8900.8900.8800.8800.8800.8800.890-1.123828,945,35425,482,1Economy BankBEFI0.2700.2700.2600.2600.2600.2603.85712,946,0003,366,42Gulf Commercial BankBGUC0.3300.3400.3300.3400.3303.0348202,695,93068,916,1Investment Bank of IraqBIBI0.3100.3100.3100.3100.3100.3100.3100.3103.0348202,695,93068,916,1Iraqi Islamic BankBIIB1.6301.6301.5701.5901.6101.5901.640-3.057672,726,046115,550,1Middle East BankBIME0.0700.0700.0700.0700.0700.0700.0700.00015,0004,500Modul East Bank Kor Investment BMKI0.1600.1600.1600.1600.1600.1600.0015,0004,500Mosul Bank For Investment BMKI0.1600.1600.1600.1600.1600.1600.1601.61123462,731,780872,222,00 <t< td=""></t<> |
| Cihan Islamic BankBCIH2.0302.0302.0302.0302.0302.0302.0301.0001750,0001,522,50Commercial Bank of IragBCOI0.8900.8900.8800.8800.8800.8800.890-1.123828,945,35425,482,1Economy BankBEFI0.2700.2700.2600.2600.2600.2700.2603.85712,946,0003,366,42Gulf Commercial BankBGUC0.3300.3400.3300.3400.3300.3400.3303.0348202,695,93068,916,1Investment Bank of IragBIB0.3100.3100.3100.3100.3100.3100.3100.3100.3100.3100.3100.3100.3100.3100.3100.3100.3100.3100.3100.3100.3100.3100.3100.3100.3100.3100.3100.3100.3100.3100.3100.3100.3100.3100.3100.3100.3100.3100.3100.3100.3100.3100.3100.3100.3100.3100.3100.3100.3100.3100.3100.3100.3100.3100.3100.3100.3100.3100.3100.3100.3100.3100.3100.3100.3100.3100.3100.3100.3100.3100.3100.3100.3100.3100.3100.3100.3100.3100.3100.3100.3100.3100.310< |
| Commercial Bank of IraqBCOI0.8900.8900.8800.8800.8800.8800.890-1.123828,945,35425,482,1Economy BankBEFI0.2700.2700.2600.2600.2600.2700.2603.85712,946,0003,366,42Gulf Commercial BankBGUC0.3300.3400.3300.3400.3300.3400.3303.0348202,695,93068,916,1Investment Bank of IraqBIBI0.3100.3100.3100.3100.3100.3100.3100.3100.3100.3100.3100.3100.3100.3100.3100.3100.3100.3100.3100.3100.3100.3100.3100.3100.3100.3100.3100.3100.3100.3100.3100.3100.3100.3100.3100.3100.3100.3100.3100.3100.3100.3100.3100.3100.3100.3100.3100.3100.3100.3100.3100.3100.3100.3100.3100.3100.3100.3100.3100.3100.3100.3100.3100.3100.3100.3100.3100.3100.3100.3100.3100.3100.3100.3100.3100.3100.3100.3100.3100.3100.3100.3100.3100.3100.3100.3100.3100.3100.3100.3100.3100.3100.3100.3100.3100.3100.3100.31 |
| Economy BankBEFI0.2700.2700.2600.2600.2600.2700.2603.85712,946,0003,366,42Gulf Commercial BankBGUC0.3300.3400.3300.3400.3300.3400.3303.0348202,695,93068,916,1Investment Bank of IraqBIB0.3100.3100.3100.3100.3100.3100.3100.3100.3100.310Iragi Islamic BankBIIB1.6301.6301.5701.5901.6101.5901.640-3.057672,726,046115,550,1Middle East BankBIME0.0700.0700.0700.0700.0700.0700.0700.0001147,823,0673,347,61Kurdistan International Ban BKUI0.9000.9000.9000.9100.9000.9000.9004,500Mosul Bank For InvestmentBMFI0.1600.1700.1600.1600.1600.1600.1601.61123462,731,780872,222,00Al -Mansour BankBMNS1.8601.8901.8601.8701.8901.8601.61123462,731,780872,222,00National Bank of IraqBNOI2.9002.9202.9002.9102.9102.9000.348764,215,759186,610,22 |
| Gulf Commercial BankBGUC0.3300.3400.3300.3400.3300.3400.3303.0348202,695,93068,916,1Investment Bank of IraqBIBI0.3100.3100.3100.3100.3100.3100.3100.3100.3100.3100.3100.3100.3100.3100.3100.3100.3100.3100.3100.3100.3100.3100.3100.3100.3100.3100.3100.3100.3100.3100.3100.3100.3100.3100.3100.3100.3100.3100.3100.3100.3100.3100.3100.3100.3100.3100.3100.3100.3100.3100.3100.3100.3100.3100.3100.3100.3100.3100.3100.3100.3100.3100.3100.3100.3100.3100.3100.3100.3100.3100.3100.3100.3100.3100.3100.3100.3100.3100.3100.3100.3100.3100.3100.3100.3100.3100.3100.3100.3100.3100.3100.3100.3100.3100.3100.3100.3100.3100.3100.3100.3100.3100.3100.3100.3100.3100.3100.3100.3100.3100.3100.3100.3100.3100.3100.3100.3100.3100.3100.3100.3100.3100.3100.3100.3100.3100.310< |
| Investment Bank of IraqBIB0.3100.3100.3100.3100.3100.3100.0032,500,000775,000Iraqi Islamic BankBIIB1.6301.6301.5701.5901.6101.5901.640-3.057672,726,046115,550,1Middle East BankBIME0.0700.0700.0700.0700.0700.0700.0700.0701.640-3.057672,726,046115,550,1Middle East BankBIME0.0700.0700.0700.0700.0700.0700.0700.0700.0700.0700.070Kurdistan International Ban BKUI0.9000.9000.9000.9100.9000.9000.90015,0004,500Mosul Bank For InvestmentBMFI0.1600.1700.1600.1600.1600.1600.1600.1601.8101.8101.8101.8101.8101.8101.8101.8101.8101.8101.8101.8101.8101.8101.8101.8101.8101.8101.8101.8101.8101.8101.8101.8101.8101.8101.8101.8101.8101.8101.8101.8101.8101.8101.8101.8101.8101.8101.8101.8101.8101.8101.8101.8101.8101.8101.8101.8101.8101.8101.8101.8101.8101.8101.8101.8101.8101.8101.811123462,731, |
| Iraqi Islamic BankBIIB1.6301.6301.5701.5901.6101.5901.640-3.057672,726,046115,550,1Middle East BankBIME0.0700.0700.0700.0700.0700.0700.0700.0700.0701.640-3.057672,726,046115,550,1Middle East BankBIME0.0700.0700.0700.0700.0700.0700.0700.0701147,823,0673,347,61Kurdistan International Ban BKUI0.9000.9000.9000.9100.9000.9000.9004,500Mosul Bank For InvestmentBMFI0.1600.1700.1600.1600.1600.1600.1600.16022127,245,54420,359,3Al -Mansour BankBMNS1.8601.8901.8601.8801.8701.8901.8601.61123462,731,780872,222,0National Bank of IraqBNOI2.9002.9202.9002.9102.9102.9000.348764,215,759186,610,2 |
| Middle East BankBIME0.0700.0700.0700.0700.0700.0700.0700.0001147,823,0673,347,61Kurdistan International Ban BKUI0.9000.9000.9000.9000.9100.9000.9000.90015,0004,500Mosul Bank For InvestmentBMFI0.1600.1700.1600.1600.1600.1600.1600.1600.22127,245,54420,359,3Al -Mansour BankBMNS1.8601.8901.8601.8801.8701.8901.8601.61123462,731,780872,222,0National Bank of IragBNOI2.9002.9202.9002.9102.9002.9102.9000.348764,215,759186,610,2 |
| Kurdistan International Ban BKUI0.9000.9000.9000.9000.9100.9000.9000.90015,0004,500Mosul Bank For InvestmentBMFI0.1600.1700.1600.1600.1600.1600.1600.1600.22127,245,54420,359,3Al -Mansour BankBMNS1.8601.8901.8601.8801.8701.8901.8601.61123462,731,780872,222,0National Bank of IragBNOI2.9002.9202.9002.9102.9002.9102.9000.348764,215,759186,610,2 |
| Mosul Bank For Investment BMFI 0.160 0.170 0.160 0.160 0.160 0.160 0.160 0.160 22 127,245,544 20,359,3 Al -Mansour Bank BMNS 1.860 1.890 1.880 1.870 1.890 1.860 1.61 123 462,731,780 872,222,0 National Bank of Irag BNOI 2.900 2.900 2.910 2.900 2.910 2.900 0.34 87 64,215,759 186,610,2 |
| Al -Mansour Bank BMNS 1.860 1.890 1.880 1.870 1.890 1.860 1.61 123 462,731,780 872,222,0 National Bank of Irag BNOI 2.900 2.900 2.910 2.910 2.910 2.900 0.34 87 64,215,759 186,610,2 |
| National Bank of Iraq BNOI 2.900 2.920 2.900 2.910 2.900 2.910 2.910 2.900 0.34 87 64,215,759 186,610,2 |
| |
| |
| Al-Taif Islamic Bank BTIB 0.760 0.760 0.760 0.760 0.760 0.780 -2.56 9 595,540,290 452,610,6 |
| Total Of Banks Sector5611,781,218,8002,268,196,Telecommunication Sector |
| |
| Asia Cell Telecommunication TASC 11.300 11.290 11.310 11.200 11.320 11.300 0.18 119 43,113,940 487,524,8 |
| Total Of Telecommunication 119 43,113,940 487,524,8 |
| Insurance Sector |
| Dar Al-Salam for Insurance NDSA 0.770 0.800 0.770 0.800 0.750 0.800 0.750 0.800 0.750 6.67 2 6,265,000 5,007,05 |
| Total Of Insurance Sector 2 6,265,000 5,007,05 |
| Services Sector |
| Kharkh Tour Amuzement Cit SKTA 4.140 4.150 4.140 4.140 4.140 4.110 4.140 4.100 0.98 9 4,952,427 20,512,0 |
| Mamoura Realestate Investi SMRI 5.750 5.750 5.750 5.750 5.250 5.750 5.250 9.52 1 400,000 2,300,00 |
| Total Of Services Sector 10 5,352,427 22,812,0 |
| Industry Sector |
| Baghdad Soft Drinks IBSD 4.250 4.300 4.250 4.280 4.280 4.220 4.280 4.250 0.71 86 37,100,348 158,972,0 |
| Iraqi Marketing Date IIDP 3.610 3.650 3.500 3.580 3.440 3.650 3.480 4.89 8 1,290,000 4,622,01 |
| Iraqi Engineering Works IIEW 9.800 9.800 9.800 9.800 9.800 9.930 9.800 9.800 0.00 1 1,014 9,937 |
| Iragi For Tufted Carpets IITC 15.250 15.250 15.250 15.250 15.250 15.400 15.250 15.400 -0.97 1 18,000 274,500 |
| Al-Kindi of Veterinary Vaccir IKLV 2.520 2.520 2.520 2.520 2.520 2.490 2.520 2.500 0.80 6 25,481,844 64,214,2 |
| Al-Mansour Pharmaceutical IMAP 2.150 2.470 2.150 2.340 2.270 2.350 2.250 4.44 48 9,271,053 21,717,9 |
| Ready Made Clothes IRMC 3.520 3.530 3.430 3.390 3.430 3.390 1.18 4 517,379 1,809,23 |
| Total Of Industry Sector 154 73,679,638 251,619,9 |
| Hotels Sector |
| Baghdad Hotel HBAG 11.200 11.100 11.050 11.100 0.00 4 650,000 7,270,00 |
| Babylon Hotel HBAY 102.000 102.000 102.000 102.000 102.000 102.000 102.000 102.000 102.000 102.000 102.000 102.000 102.000 102.000 102.000 102.000 102.000 102.000 102.000 102.000 102.000 102.000 102.000 102.000 102.000 102.000 102.000 102.000 102.000 102.000 102.000 102.000 102.000 102.000 102.000 102.000 102.000 102.000 102.000 102.000 102.000 102.000 102.000 102.000 102.000 102.000 102.000 102.000 102.000 102.000 102.000 102.000 102.000 102.000 102.000 102.000 102.000 102.000 102.000 102.000 102.000 102.000 102.000 102.000 102.000 102.000 102.000 102.000 102.000 102.000 102.000 102.000 102.000 102.000 102.000 102.000 102.000 102.000 102.000 |
| Ishtar Hotel HISH 9.500 9.500 9.500 9.550 9.500 0.53 9 602,000 5,744,10 |
| Al-Mansour Hotel HMAN 41.000 41.000 40.000 41.000 2.50 1 10,000 410,000 |
| National for Tourist Investm HNTI 9.120 9.120 9.120 9.120 9.120 9.120 9.120 9.120 9.120 9.120 9.120 9.120 9.120 9.120 9.120 9.120 9.120 9.120 9.120 9.120 9.120 9.120 9.120 9.120 9.120 9.120 9.120 9.120 9.120 9.120 9.120 9.120 9.120 9.120 9.120 9.120 9.120 9.120 9.120 9.120 9.120 9.120 9.120 9.120 9.120 9.120 9.120 9.120 9.120 9.120 9.120 9.120 9.120 9.120 9.120 9.120 9.120 9.120 9.120 9.120 9.120 9.120 9.120 9.120 9.120 9.120 9.120 9.120 9.120 9.120 9.120 9.120 9.120 9.120 9.120 9.120 9.120 9.120 9.120 9.120 9.120 9.120 9.120 9.120 9.120 9.120 |
| Total Of Hotels Sector 20 1,418,297 15,128,1 |
| Agriculture Sector |
| Iraqi Agricultural Products AIRP 19.010 19.010 19.010 19.010 19.010 19.010 19.010 19.010 19.010 19.010 19.010 19.010 19.010 19.010 19.010 19.010 19.010 19.010 19.010 19.010 19.010 19.010 19.010 19.010 19.010 19.010 19.010 19.010 19.010 19.010 19.010 19.010 19.010 19.010 19.010 19.010 19.010 19.010 19.010 19.010 19.010 19.010 19.010 19.010 19.010 19.010 19.010 19.010 19.010 19.010 19.010 19.010 19.010 19.010 19.010 19.010 19.010 19.010 19.010 19.010 19.010 19.010 19.010 19.010 19.010 19.010 19.010 19.010 19.010 19.010 19.010 19.010 19.010 19.010 19.010 19.010 19.010 19.010 19.010 19.010 19.010 19.010 |
| Iraqi for Seed Production AISP 8.350 8.400 8.360 8.330 8.400 8.310 1.08 19 5,145,914 43,027,74 |
| Total Of Agriculture Sector 20 5,155,914 43,217,8 |
| Total Of Regular 886 1,916,204,016 3,093,506, |

Non Regular Market Bulletin No (187)

| Company Name | Code | opening Price | highest price | lowest price | Average price | Prev Average price | Closing Price | prev closing price | change (%) | No.of Trades | Traded Volume | Traded Value |
|----------------------------------|-----------------|------------------|------------------|-----------------|------------------|--------------------------|------------------|--------------------------|---------------|-----------------|---------------|---------------|
| | | | | | Bank | s Sector | | | | | | |
| Irag Noor Islamic Bank | BINI | 0.450 | 0.450 | 0.450 | 0.450 | 0.450 | 0.450 | 0.450 | 0.00 | 1 | 4,575,000,000 | 2,058,750,000 |
| Credit Bank | BROI | 0.890 | 0.890 | 0.890 | 0.890 | 0.890 | 0.890 | 0.890 | 0.00 | 2 | 1,058,447 | 942,018 |
| Total Of Banks Sector | | | | | | | | | | 3 | 4,576,058,447 | 2,059,692,018 |
| | Services Sector | | | | | | | | | | | |
| Al-Ameen Estate Investmen | SAEI | 2.500 | 2.850 | 2.500 | 2.630 | 2.400 | 2.700 | 2.400 | 12.500 | 26 | 7,195,111 | 18,942,160 |
| Total Of Services Sector | | | | | | | | | | 26 | 7,195,111 | 18,942,160 |
| | | | | | Indust | ry Sector | | | | | | |
| National Furniture Industrie | IHFI | 1.460 | 1.460 | 1.450 | 1.460 | 1.480 | 1.450 | 1.460 | -0.68 | 2 | 1,200,000 | 1,750,000 |
| Total Of Industry Sector | | | | | | | | | | 2 | 1,200,000 | 1,750,000 |
| | | | | | Hote | s Sector | | | | | | |
| Ashour Hotel | HASH | 27.000 | 27.000 | 27.000 | 27.000 | 26.360 | 27.000 | 26.000 | 3.850 | 1 | 3,000 | 81,000 |
| Total Of Hotels Sector | | | | | | | | | | 1 | 3,000 | 81,000 |
| Total of Non Regular | | | | | | | | | | 32 | 4,584,456,558 | 2,080,465,178 |

Undisclosed Platform Companies Bulletin (188)

| Company Name | Code | opening Price | highest price | lowest price | Average price | Prev Average price | Closing Price | prev closing price | change (%) | No.of Trades | Traded Volume | Traded Value |
|-----------------------------|-----------------|------------------|------------------|-----------------|------------------|--------------------------|------------------|--------------------------|---------------|-----------------|---------------|---------------|
| | Banks Sector | | | | | | | | | | | |
| | BUND | 0.070 | 0.070 | 0.070 | 0.070 | 0.070 | 0.070 | 0.070 | 0.00 | 1 | 1,103,380 | 77,237 |
| Total Of Banks Sector | | | | | | | | | | 1 | 1,103,380 | 77,237 |
| | Industry Sector | | | | | | | | | | | |
| Electronic Industries | IELI | 1.010 | 1.020 | 1.010 | 1.010 | 1.000 | 1.020 | 1.000 | 2.00 | 3 | 200,000 | 203,000 |
| Al-Hilal Industries | IHLI | 1.170 | 1.200 | 1.170 | 1.180 | 1.150 | 1.200 | 1.150 | 4.35 | 5 | 1,850,287 | 2,190,344 |
| National Chemical & Plastic | INCP | 1.910 | 1.910 | 1.850 | 1.850 | 1.840 | 1.900 | 1.830 | 3.83 | 9 | 37,151,000 | 68,737,410 |
| Total Of Industry Sector | | | | | | | | | | 17 | 39,201,287 | 71,130,754 |
| | | | | | Hote | ls Sector | | | | | | |
| Palestine Hotel | HPAL | 18.500 | 18.500 | 18.500 | 18.500 | 18.000 | 18.500 | 18.000 | 2.780 | 1 | 20,000 | 370,000 |
| Total Of Hotels Sector | | | | | | | | | | 1 | 20,000 | 370,000 |
| Total ofUndisclosed | | | | | | | | | | 19 | 40,324,667 | 71,577,991 |
| Grand Total | | | | | | | | | | 937 | 6,540,985,241 | 5,245,549,901 |



OTC Trading Bulletin

| Company Nama | Code | highest price | lowest | Average | No.of | Traded Volume | Traded Value | | |
|-------------------------------|------|---------------|-------------|---------|--------|---------------|--------------|--|--|
| Company Name | Code | nignest price | price | price | Trades | Traded volume | Traded value | | |
| Banks Sector | | | | | | | | | |
| Al-Warka Bank | BWAI | 0.260 | 0.220 | 0.230 | 10 | 7,550,000 | 1,756,000 | | |
| Total Of Banks Sector | | - | | - | 10 | 7,550,000 | 1,756,000 | | |
| | | Financi | al Services | Sector | | | | | |
| Rabee Securities | FRSE | 10.000 | 10.000 | - | 1 | 429,855 | 4,298,550 | | |
| Total Of Financial ServicesSe | 3 | | | | 1 | 429,855 | 4,298,550 | | |
| Total | | | | | 11 | 7,979,855 | 6,054,550 | | |

Not Trading OTC

| | 0 | |
|------------------|------|------------------------|
| Company Name | Code | Previous Average price |
| Karmal Brokerage | FKSX | 10.000 |

| Closing Price 0.900 0.460 0.570 2.400 2.400 8.250 0.640 57.000 0.400 2.500 2.500 8.500 |
|-----------------------------------------------------------------------------------------|
| 0.460 0.570 2.400 0.610 8.250 0.640 57.000 0.400 2.500 2.500 |
| 0.460 0.570 2.400 0.610 8.250 0.640 57.000 0.400 2.500 2.500 |
| 0.460 0.570 2.400 0.610 8.250 0.640 57.000 0.400 2.500 2.500 |
| 0.570 2.400 0.610 8.250 0.640 57.000 0.400 2.500 2.500 |
| 2.400 0.610 8.250 0.640 57.000 0.400 2.500 2.500 |
| 0.610 8.250 0.640 57.000 0.400 2.500 2.500 |
| 0.610 8.250 0.640 57.000 0.400 2.500 2.500 |
| 8.250 0.640 57.000 0.400 2.500 2.500 |
| 8.250 0.640 57.000 0.400 2.500 2.500 |
| 0.640 57.000 0.400 2.500 2.500 |
| 0.640 57.000 0.400 2.500 2.500 |
| 57.000 0.400 2.500 2.500 |
| 0.400 2.500 2.500 |
| 2.500 2.500 |
| 2.500 |
| 2.500 |
| |
| 8.500 |
| |
| |
| 26.500 |
| 8.500 |
| |
| 0.930 |
| 7.500 |
| 1.000 |
| Closing Price |
| |
| 1.000 |
| <u>1.000</u> 1.000 |
| 1.000 |
| 1.000 |
| 0.240 |
| 0.750 |
| 1.000 |
| 0.110 |
| 0.940 |
| 0.290 0.130 |
| 1.000 |
| |
| 0.310 |
| 0.760 |
| 1.010 |
| 0.280 |
| |

| Serv | ices Sector | | |
|-------------------------------------|--------------|---------------------------|---------------|
| Ibdaa Al-Sharq Al-Awsat | SIBD | 1.000 | 1.000 |
| | | 2.400 | 2.400 |
| Indu | stry Sector | | |
| Modern chemical industries | IMCI | 100.000 | 100.000 |
| Baghdad for Packing Materials | IBPM | 2.800 | 2.800 |
| Fallujah for construction Materials | IFCM | 3.350 | 3.350 |
| Agricu | Iture Sector | | |
| Al-Ribas for Poultry and Fodder | AREB | - | - |
| Company Names | Code | Previous Average Price | Closing Price |
| Serv | ices Sector | | |
| AL-Badia for General Trans | SBAG | 0.560 | 0.560 |
| General Transportation | SIGT | 0.950 | 0.950 |
| Investment Sector | | | |
| AL- Batek Investment | VBAT | 0.390 | 0.390 |
| Industry Sector | | | |
| Iraqi Carton Manufacturies | IICM | 2.250 | 2.250 |
| Modern Construction Materials | IMCM | 0.500 | 0.500 |
| Agriculture Sector | | | |
| Modern for Animal Production | AMAP | 0.500 | 0.500 |

Iraq Stock Exchange Non Iraqis' Bulletin Monday Oct 14 2024 Regular Market



Non Iraqi Trading of Regular Market (Buy)

| Company Names | Code | No.of trades | Traded Shares | Trading Volume |
|--------------------------------|------|--------------|---------------|----------------|
| | | Banks Sector | | |
| Investment Bank of Iraq | BIBI | 1 | 7,112 | 2,205 |
| Al-Mansour Bank | BMNS | 53 | 334,502,444 | 630,901,647 |
| Total Bank sector | | 54 | 334,509,556 | 630,903,852 |
| | | Hotel Sector | | |
| Ishtar Hotels | HISH | 1 | 2,000 | 19,100 |
| Mansour Hotel | HMAN | 1 | 10,000 | 410,000 |
| Total Hotel Sector | | 2 | 12,000 | 429,100 |
| Telecommunication Sector | | | | |
| Asia cell | TASC | 47 | 25,641,592 | 289,752,771 |
| Total Telecommunication sector | | 47 | 25,641,592 | 289,752,771 |
| Grand Total | | 103 | 360,163,148 | 921,085,723 |

Non Iraqi Trading of Regular Market (Sell)

| Company Names Cod | | No.of trades | Traded Shares | Trading Volume |
|-----------------------|------|--------------|---------------|----------------|
| | | Banks Sector | | |
| Bank Of Baghdad | BBOB | 3 | 7,000,000 | 22,030,000 |
| National Bank Of Iraq | BNOI | 4 | 2,345,998 | 6,831,854 |
| Al-Mansour Bank | BMNS | 32 | 85,000,000 | 159,800,000 |
| Total Bank sector | | 39 | 94,345,998 | 188,661,854 |
| Grand Total | | 39 | 94,345,998 | 188,661,854 |

Non Iraqi Trading of Second Market (BUY)

| C | Company Names | Code | No. of trades | Traded Volume | Traded Value |
|---|----------------------------|------|-----------------|---------------|--------------|
| | | | Services sector | | |
| Δ | AI-Ameen Estate Investment | SAEI | 4 | 1,000,000 | 2,835,000 |
| | Total Services sector | | 4 | 1,000,000 | 2,835,000 |
| (| Grand Total | | 4 | 1,000,000 | 2,835,000 |

Iraq Stock Exchange Monday 14/10/2024



Not Trading Bonds Bulletin

| Bond type | Publish type | Code | last trading price | immortilize date |
|---------------------------|-----------------|------|--------------------|------------------|
| Banaa Bonds / million ID | First | CB10 | 1030000 | 10/12/2025 |
| Banaa Bonds / million ID | second | CB20 | 964981 | 19/12/2025 |
| Amara Bonds /500 thousand | First | CB25 | | 9/10/2025 |
| Amara Bonds /Million ID | First | CB30 | 984000 | 9/10/2027 |
| Amara Bonds /500 thousand | Second | CB35 | _ | |
| Amara Bonds /Million ID | Second | CB40 | _ | _ |
| Amara Bonds /500 thousand | Third | CB45 | | _ |
| Amara Bonds /Million ID | Third | CB50 | — | — |

Iraq Stock Exchange Suspended Companies

| Al-Rajih Islamic Bank (BRAJ) | 9/19/2021 | The trading suspended for not produce the Annual disclosure for 2020 at closing price (1.000) ID. |
|---------------------------------------|------------|--------------------------------------------------------------------------------------------------------|
| North Bank (BNOR) | 31/10/2022 | The trading suspended by ISC decision at closing price (0.070) ID. |
| Zain Al-Iraq Islamic Bank | 8/11/2024 | The trading suspended by ISC decision at closing price (0.340) ID. Because the bank under guardianship |
| Bain Al-Nahrain Financial Investment | 8/26/2024 | The trading suspended by ISC decision at closing price (0.900) ID. |
| Al-Zawraa for Finanical Investment(V | 8/26/2024 | The trading suspended by ISC decision at closing price (0.180) ID. |
| Alkhair for financial Investment(VKHF | 8/26/2024 | The trading suspended by ISC decision at closing price (0.220) ID. |
| Babylon Bank (BBAY) | 9/25/2024 | The trading suspended by ISC decision at closing price (0.060) ID. |

| Iraq Stock Excha | ange News of listed companies Monday 14/10/2024 |
|---------------------------------------|-----------------------------------------------------------------------------------------------------------------------------------------------------------------------------------------------------------------------------------------------------------------------------------------|
| Companies News | |
| Arabiya Islamic Bank (BAAI) | General Assembly Meeting will be hold on Satruday 19/10/2024 at the Erbil, Erbil International Hotel to discuss financial statement of 2023, discuss the deficit. Trading has been suspend on Tuesday 15/10/2024. |
| Asia Cell Telecommunication (TASC) | General Assembly Meeting will be hold on Satruday 19/10/2024 at the Grand Milliunium Hotel to discuss financial statement of 2023, cash dividend . Trading has been suspend on Tuesday 15/10/2024. |
| Rehab Karbala (HKAR) | General Assembly Meeting will be hold on Sunday 20/10/2024 at the AlAtta Islamic Bank hall to discuss financial statement of 2023, treat the deficit . Trading has been suspend on Tuesday 15/10/2024. |
| Iraqi Marketing Date (IIDP) | General Assembly Meeting will be hold on Satruday 27/10/2024 at the company to discuss financial statement of 202,2021,2022, treat the deficit, elect 5 new members of Administration council . Trading has been suspend on Tuesday 22/10/2024 . |
| Mamoura Realestate Investment (SM | General Assembly Meeting will be hold on Sunday 27/10/2024 at the Bloom Hotel to elect 7 new members of Administration council . Trading has been suspend on Tuesday 22/10/2024 . |
| National Chemical &Plastic (INCP) | General Assembly Meeting will be hold on Sunday 3/11/2024 at the company to elect 4 new members of Administration council . Trading has been suspend on Tuesday 29/10/2024. |
| Bain Al-Nahrain Financial Investment | General Assembly Meeting will be hold on Thursday 7/11/2024 at the company to discuss financial statement of 2022, 2023, treat the deficit discuss the central Bank letter withdrew the permission and take the suitable decsion. The company suspended by ISC decision from 26/8/2024. |
| National Islamic Bank(BNAI) | General Assembly Meeting will be hold on Satruday 9/11/2024 at the company to elect 7 new members of Administration council . Trading has been suspend on Tuesday 5/11/2024 . |
| Al-Taif Islamic Bank (BTIB) | General Assembly Meeting will be hold on Tuesday 12/11/2024 at the company to discuss increasing in bank capital from (250) billion to (300) billion according to subscription . Trading has been suspend on Thursday 7/11/2024 . |
| Ibdaa Al-Sharq Al-Awsat (SIBD) | General Assembly Meeting will be hold on Wednesday 20/11/2024 at the Iraqi Middle East Bank to discuss financial statement of 2023 , cash dividednd . Trading has been suspend on Tuesday 17/11/2024 . |
| Al-Nukhba for construction(SNUC) | General Assembly Meeting will be hold on Sunday 24/11/2024 at the oil cultural center to discuss financial statement of 2023 ,discuss the surplus and immortilize the deficit (139.952.933) , elect new board of Administration . Trading has been suspend on Tuesday 17/11/2024 . |
| Al-Ahlyia agricultural production (AA | General Assembly Meeting will be hold on Monday 25/11/2024 at the company to discuss financial statement of 2024, discuss thedeficit . Trading has been suspend on Monday 18/11/2024. |
| Asia Al Iraq Islamic Bank (BAIB) | General Assembly Meeting will be hold on Tuesday 26/11/2024 at the company to discuss financial statement of 2023 , cash dividend . Trading has been suspend on Tuesday 19/11/2024 . |
| Electronic Industries (IELI) | General Assembly Meeting will be hold on Thursday 28/11/2024 at the oil cultural center to discuss financial statement of 2017,2018,2019 , treat the deficit ,elect 4 new members of Administration council . Trading has been suspend on Monday 25/11/2024 . |
| Al-Mansour Pharmaceuticals (IMAP) | General Assembly Meeting will be hold on Monday 2/12/2024 at the Company to discuss financial statement of 2023, increasing in company capital from (16) billion to (20) billion according to subscription. Trading has been suspend on Wednesday 27/11/2024. |
| Kharkh Tour Amuzement City (SKTA) | General Assembly Meeting will be hold on Sunday 8/12/2024 at the Company to discuss financial statement of 2023, increasing in company capital according to fourth /55, cash dividend. Trading has been suspend on Tuesday 3/12/2024. |

| out of trading | |
|-------------------------------------|--------------------------------------------------------------------------------------------------------------------------------------------------------------------------------------------------------------------------------------------------|
| Iraqi Land Transport (SILT) | General Assembly Meeting will be hold on Wednesday 6/3/2024 at the Trade Ministry VIP Hall to resign the current board of Administration and elect new five board of Administration .Trading has been suspend on Sunday 3/3/2024. |
| Gulf Insurance (NGIR) | General Assembly Meeting will be hold on Tuesday 1/10/2024 at the oil cultural center to discuss financial statement of 2023 . Trading has been suspend on Thursday 26/9/2024 . |
| Union Bank of Iraq (BUOI) | General Assembly Meeting will be hold on Satruday 5/10/2024 at the National working community to discuss financial statement of 2023 , cash dividend . Trading has been suspend on Tuesday 1/10/2024 . |
| The Light Industries (ITLI) | General Assembly Meeting will be hold on Thursday 10/10/2024 at the company to discuss financial statement of 2017,2018 ,elect new four board of Administration . Trading has been suspend on Monday 7/10/2024 . |
| Sumer Commerical Bank (BSUC) | General Assembly Meeting will be hold on Friday 11/10/2024 at the company to discuss financial statement of 2023 , discuss the deficit . Trading has been suspend on Tuesday 8/10/2024 . |
| Agricultural Products Meat (AIPM) | General Assembly Meeting will be hold on Monday 14/10/2024 at the Iraqi Economic Community hall to elect new four board of Administration . Trading has been suspend on Wednesday 9/10/2024 . |
| Ameen Al Iraq Islamic Bank (BAME) | General Assembly Meeting will be hold on Tuesday 15/10/2024 at the companyl to discuss financial statement of 2023 , cash dividend , increasing in company capital according to subscription . Trading has been suspend on Thursday 10/10/2024 . |
| Trans Iraq Bank for Investment (BTR | General Assembly Meeting will be hold on Wednesday 16/10/2024 at the company to elect one orginal member and 3 reserve board members . Trading has been suspend on Sunday 13/10/2024 . |