Iraq Stock Exchange

سوق العراق للاوراق الصالية

Traded Volume 1,574,864,941

ISX Index 60 890.59

Previous ISX Index60 895.40

Change % -0.54

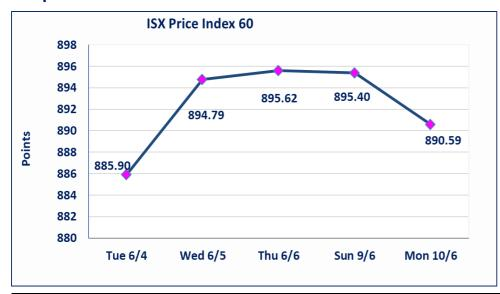
Change -4.81

Listed Companies 103

Traded Companies 42

General Assembly Co. 8

Suspended Co. 2



Bulletin No (109) of 2024

Traded Value 994,674,095 Traders 511

0.42

ISX Index 15 1009.73

Previous ISX Index15 1005.47

Change %

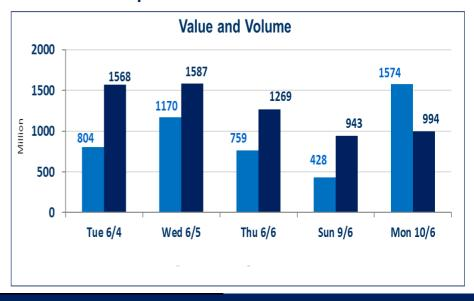
Change 4.26

Non Traded Co. 51

High Companies 12

Low Companies 13

Un Listed Companies OTC



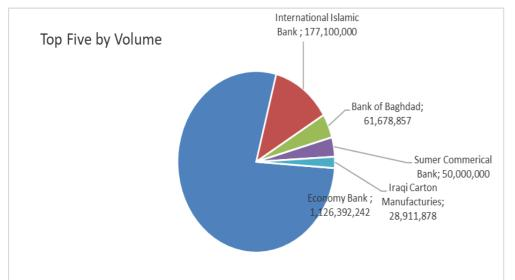
2

Gainers

Company Name	Closing Price	Change (%)	Traded Volume		
International Islamic Bank	0.380	18.75	177,100,000		
Iraqi Agricultural Products	22.000	7.32	1,000		
Ishtar Hotel	10.700	5.94	4,275,904		
Gulf Insurance	0.420	5.00	2,000,000		
Iraqi Carton Manufacturies	1.360	4.62	28,911,878		

Traded Volume

Company Name	Closing Price	Change (%)	Traded Volume
Economy Bank	0.270	0.00	1,126,392,242
International Islamic Bank	0.380	18.75	177,100,000
Bank of Baghdad	3.050	0.00	61,678,857
Sumer Commerical Bank	0.090	-10.00	50,000,000
Iraqi Carton Manufacturies	1.360	4.62	28,911,878

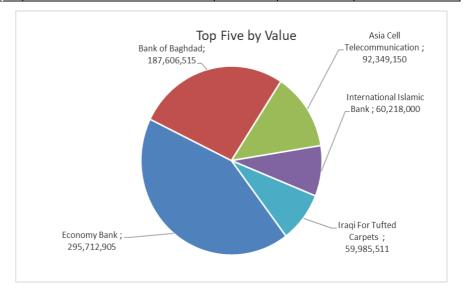


Losers

Company Name	Closing Price	Change (%)	Traded Volume
Sumer Commerical Bank	0.090	-10.00	50,000,000
Middle East Bank	0.110	-8.33	7,000,000
The Light Industries	0.720	-4.00	11,380,000
Investment Bank of Iraq	0.370	-2.63	3,500,000
Electronic Industries	0.780	-1.27	10,000,000

Traded Value

Company Na	ime	Closing Price	Change (%)	Traded Value
Economy Bank		0.270	0.00	295,712,905
Bank of Baghdad		3.050	0.00	187,606,515
Asia Cell Telecommu	ınication	9.250	1.09	92,349,150
International Islamic	Bank	0.380	18.75	60,218,000
Iraqi For Tufted Carp	ets	16.500	3.77	59,985,511



Regular Market Bulletin No (109)

Regular Market Bulletin No (109)												
		opening	highest	lowest	Average	Prev	Closing	prev	change	No.of		
Company Name	Code	Price	price	price	price	Average	Price	closing	(%)	Trades	Traded Volume	Traded Value
		11100	price	price	•	price	11100	price	(70)	Traucs		
						ks Sector		1				
Bank of Baghdad	BBOB	3.050	3.050	3.020	3.040	3.020	3.050	3.050	0.00	51	61,678,857	187,606,515
Commercial Bank of Iraq	BCOI	0.860	0.860	0.860	0.860	0.870	0.860	0.870	-1.15	7	12,339,174	10,611,690
Economy Bank	BEFI	0.260	0.270	0.250	0.260	0.270	0.270	0.270	0.00	87	1,126,392,242	295,712,905
Elaf Islamic Bank	BELF	0.400	0.400	0.400	0.400	0.400	0.400	0.400	0.00	1	14,288	5,715
Investment Bank of Iraq	BIBI	0.370	0.370	0.370	0.370	0.380	0.370	0.380	-2.63	3	3,500,000	1,295,000
Iraqi Islamic Bank	BIIB	1.070	1.070	1.070	1.070	1.070	1.070	1.070	0.00	8	4,548,435	4,866,825
Middle East Bank	BIME	0.110	0.110	0.110	0.110	0.120	0.110	0.120	-8.33	3	7,000,000	770,000
Mosul Bank For Investment	BMFI	0.200	0.200	0.200	0.200	0.200	0.200	0.200	0.00	1	200,000	40,000
Al -Mansour Bank	BMNS	1.310	1.320	1.310	1.310	1.310	1.310	1.310	0.00	17	8,388,927	10,990,975
National Bank of Iraq	BNOI	2.780	2.800	2.750	2.760	2.770	2.770	2.780	-0.36	25	7,354,265	20,317,074
Sumer Commerical Bank	BSUC	0.090	0.090	0.090	0.090	0.100	0.090	0.100	-10.00	1	50,000,000	4,500,000
Al-Taif Islamic Bank	BTIB	0.680	0.680	0.680	0.680	0.680	0.680	0.680	0.00	1	3,528,155	2,399,145
Total Of Banks Sector									•	205	1,284,944,343	539,115,846
				٦	Telecommu	unication S	Sector					
Asia Cell Telecommunication	TASC	9.150	9.250	9.150	9.190	9.100	9.250	9.150	1.09	29	10,045,000	92,349,150
Total Of Telecommunication										29	10,045,000	92,349,150
					Insura	nce Secto	r					
Al-Ameen for Insurance	NAME	0.650	0.650	0.650	0.650	0.650	0.650	0.650	0.00	4	2,117,242	1,376,207
Gulf Insurance	NGIR	0.420	0.420	0.420	0.420	0.400	0.420	0.400	5.00	1	2,000,000	840,000
Total Of Insurance Sector										5	4,117,242	2,216,207
	•				Servi	ces Sector			•			,
Baghdad -Iraq Transportation	SBPT	38.500	39.000	38.500	38.970	38.060	39.000	38.060	2.47	3	290,000	11,300,000
Kharkh Tour Amuzement Cit	_	4.350	4.350	4.350	4.350	4.400	4.350	4.400	-1.14	24	7,000,000	30,450,000
Mamoura Realestate Invest		6.610	6.750	6.500	6.560	6.580	6.750	6.800	-0.74	6	650,599	4,267,233
Al-Nukhba for construction		0.650	0.650	0.650	0.650	0.650	0.650	0.650	0.00	1	1,938,005	1,259,703
Total Of Services Sector										34	9,878,604	47,276,937
					Indus	try Sector						
Baghdad Soft Drinks	IBSD	4.160	4.160	4.110	4.130	4.150	4.120	4.160	-0.96	23	6,989,616	28,853,072
Iraqi Marketing Date	IIDP	1.610	1.610	1.610	1.610	1.600	1.610	1.610	0.00	1	5,000	8,050
Iraqi For Tufted Carpets	IITC	15.500	16.500	15.250	15.320	15.900	16.500	15.900	3.77	11	3,916,137	59,985,511
Al-Mansour Pharmaceutical	IMAP	1.850	1.860	1.850	1.850	1.870	1.860	1.870	-0.53	8	4,572,249	8,459,661
Modern Sewing	IMOS	9.800	9.800	9.790	9.790	9.800	9.790	9.800	-0.10	2	8,039	78,732
	INCP	1.790	1.800	1.790	1.800	1.790	1.800	1.790	0.56	6	258,248	463,815
Ready Made Clothes	IRMC	3.750	3.800	3.700	3.730	3.570	3.750	3.750	0.00	11	1,756,235	6,558,131
Total Of Industry Sector										62	17,505,524	104,406,971
					Hote	els Sector					, ,	- ,,
Babylon Hotel	HBAY	105.000	109.000	105.000	105.070		109.000	110.000	-0.91	2	25,454	2,674,490
Ishtar Hotel	HISH	10.000	10.900	10.000	10.560	10.090	10.700	10.100	5.94	48	4,275,904	45,154,808
National for Tourist Investm		11.000	11.000	11.000	11.000	11.000	11.000	11.000	0.00	10	348,361	3,831,971
Total Of Hotels Sector			-							60	4,649,719	51,661,269

	Agriculture Sector								
Iraqi Agricultural Products AIRP 22.000 22.000 22.000 20.500 20.500 20.500 7.32 2 1,000 22,000									
Iraqi for Seed Production AISP 8.000 8.000 7.990 8.000 7.990 8.000 7.990 0.13						37	1,701,362	13,608,212	
Total Of Agriculture Sector	otal Of Agriculture Sector					39	1,702,362	13,630,212	
Total Of Regular 434 1,332,842,794 850,656,59						850,656,592			

Non Regular Market Bulletin No (108)

Company Name	Code	opening Price	highest price	lowest price	Average price	Prev Average price	Closing Price	prev closing price	change (%)	No.of Trades	Traded Volume	Traded Value
Banks Sector												
International Islamic Bank	BINT	0.340	0.380	0.340	0.340	0.320	0.380	0.320	18.75	5	177,100,000	60,218,000
Credit Bank	BROI	0.920	0.920	0.920	0.920	0.920	0.920	0.920	0.00	3	1,151,956	1,059,800
Total Of Banks Sector									•	8	178,251,956	61,277,800
Services Sector												
Al-Ameen Estate Investmen	SAEI	2.500	2.570	2.500	2.550	2.500	2.550	2.500	2.00	16	3,700,000	9,419,000
Total Of Services Sector										16	3,700,000	9,419,000
					Indus	try Sector	•					
Fallujah for construction Ma	IFCM	3.500	3.500	3.470	3.500	3.500	3.500	3.500	0.00	19	3,282,698	11,489,143
Total Of Industry Sector										19	3,282,698	11,489,143
					Hote	els Sector						
Ashour Hotel	HASH	17.000	17.000	17.000	17.000	17.000	17.000	17.000	0.00	2	25,000	425,000
Total Of Hotels Sector										2	25,000	425,000
Total of Non Regular			! !						(4.00)	45	185,259,654	82,610,943

Undisclosed Platform Companies Bulletin (109)

Company Name	Code	opening Price	highest price	lowest price	Average price	Average	Closing Price	closing	change (%)	No.of Trades	Traded Volume	Traded Value
	Services Sector											
AL-Badia for General Trans	SBAG	0.600	0.600	0.600	0.600	0.600	0.600	0.600	0.00	1	509,808	305,885
General Transportation	SIGT	0.990	0.990	0.990	0.990	0.990	0.990	0.990	0.00	5	3,690,608	3,653,702
Total Of Services Sector							6	4,200,416	3,959,587			
	Industry Sector											
Electronic Industries	IELI	0.790	0.790	0.780	0.780	0.790	0.780	0.790	-1.27	6	10,000,000	7,810,000
Al-Hilal Industries	IHLI	1.100	1.100	1.100	1.100	1.070	1.100	1.070	2.80	4	2,270,199	2,497,219
Iraqi Carton Manufacturies	IICM	1.310	1.360	1.300	1.350	1.280	1.360	1.300	4.62	10	28,911,878	38,946,154
The Light Industries	ITLI	0.720	0.720	0.720	0.720	0.750	0.720	0.750	-4.00	6	11,380,000	8,193,600
Total Of Industry Sector										26	52,562,077	57,446,973
Total of un disclosed	otal of un disclosed 32 56,762,493 61,406,560							61,406,560				
Grand Total	Grand Total 511 1,574,864,941 994,674,095							994,674,095				

Iraq Stock Exchange Non Iraqis' Bulletin Monday June 10 2024 Regular Market



Non Iraqi Trading of Regular Market (Buy)

Company Names	Code	No.of trades	Traded Shares	Trading Volume							
Banks Sector											
Bank Of Baghdad	BBOB	5	11,500,000	35,075,000							
National Bank Of Iraq	BNOI	1	150,000	418,500							
Total Bank sector		6	11,650,000	35,493,500							
Grand Total		6	11,650,000	35,493,500							

Non Iraqi Trading of Regular Market (Sell)

Company Names	Code	No.of trades	Traded Shares	Trading Volume							
Banks Sector											
Bank Of Baghdad	BBOB	11	23,000,000	70,120,000							
Total Bank sector		11	23,000,000	70,120,000							
Grand Total		11	23,000,000	70,120,000							

Non Iraqi Trading of Second Market (BUY)

	•	•									
Company Names	Code	No. of trades	Traded Volume	Traded Value							
Banks Sector											
International Islamic Bank	BINT	1	100,000	38,000							
Total Bank sector		1	100,000	38,000							
Grand Total	•	1	100,000	38,000							

Iraq Stock Exchange



Trading Session Monday 10/6/20244

Not Trading OTC

Company Name	Code	Previous Average price
Rabee Securities	FRSE	
Karmal Brokerage	FKSX	10.000

Iraq Stock Exchange Trading Session Monday 10/6/2024



Not Trading Bonds Bulletin

Bond type	Publish type	Code	last trading price	immortilize date
Banaa Bonds / million ID	First	CB10	1030000	12/10/2025
Banaa Bonds / million ID	second	CB20	964981	19/12/2025
Amara Bonds /500 thousand	First	CB25	_	10/09/2025
Amara Bonds /Million ID	First	CB30	984000	10/09/2027
Amara Bonds /500 thousand	Second	CB35	_	_
Amara Bonds /Million ID	Second	CB40	_	_
Amara Bonds /500 thousand	Third	CB45	_	_
Amara Bonds /Million ID	Third	CB50	_	_

Iraq Stock Exchange non trading companies on Monday 10/6/2024			
Company Names	Code	Previous Average Price	Closing Price
	Banking Sect	tor	
Asia Al Iraq Islamic Bank	BAIB	0.900	0.900
Kurdistan International Bank	BKUI	0.900	0.900
United Bank	BUND	0.080	0.080
Union Bank of Iraq	BUOI	0.220	0.220
	ecommunicatio		
Al-Khatem Telecoms	TZNI	2.700	2.700
	Insurance Sec	1	0.040
Dar Al-Salam for Insurance	NDSA	0.840	0.840
Al Mansaur Hatal	Services Sect	,	44.000
Al-Mansour Hotel Rehab Karbala	HKAR	44.160 0.800	44.000 0.800
Al-Mosul for funfairs	SMOF	8.500	8.500
Al-Mosarior famalis	Industry Sec		8.300
Al-Kindi of Veterinary Vaccines	IKLV	1.620	1.620
Iraqi Engineering Works	IIEW	3.850	3.850
Al -Khazer Road for Construction Materia		2.250	2.250
Metallic Industries and Bicycles	IMIB	2.010	2.060
	Hotels Sect		
Tourist Village of Mosul dam	HTVM	11.000	11.000
Baghdad Hotel	HBAG	10.850	10.850
	Agriculture Se	ector	
Middle East for Production- Fish	AMEF	7.400	7.400
Agricultural Products Meat	AIPM	4.750	4.750
Modern for Animal Production	AMAP	0.470	0.470
Al-Ahlyia agricultural production	AAHP	0.900	0.900
Company Names	Code	Previous Average Price	Closing Price
	Banks Sect	or	
World Islamic Bank	BWOR	1.000	1.000
Arabiya Islamic Bank	BAAI	1.000	1.000
Zain Al-Iraq Islamic Bank	BZII	0.340	0.340
Al-Qurtas Islamic Bank	BQUR	1.000	1.000
Arabiya Islamic Bank	BAAI	1.000	1.000
Ameen Al Iraq Islamic Bank	BAME	1.000	1.000
Al- Qabidh Islamic Bank	BQAB	0.240	0.240
Al Anssari Islamic Bank	BANS	1.000	1.000
Iraq Noor Islamic Bank	BINI	1.050	1.050
Erbil Bank	BERI	0.110	0.110
Trans Iraq Bank for Investment	BTRI	0.740	0.740
AL- Mashreq al-Arabi Islamic Bank	BAMS	_	_
Region Trade Bank	BRTB	1.000	1.000
Al Mustashar Bank	BMUI	1.000	1.000
Erbil Bank	BERI	0.110	0.110
Trust International Islamic Bank	BTRU	0.750	0.750
Al langely lelancia Danie Increases	BJAB	1.000	1.000
Al Janoob Islamic Bank Investment		0.440	0.140
Al Attaa Islamic Bank Investment Al Attaa Islamic Bank	BLAD	0.140	0.170
	BLAD Insurance Se		0.140
			0.950
Al Attaa Islamic Bank Al -Hamraa Insurance	Insurance Se	ctor	0.950
Al Attaa Islamic Bank	Insurance Se NHAM NAHF	0.950 0.310	
Al Attaa Islamic Bank Al -Hamraa Insurance Alahliya For Insurance	Insurance Se NHAM NAHF Investment Se	0.950 0.310 ector	0.950 0.310
Al Attaa Islamic Bank Al -Hamraa Insurance	Insurance Se NHAM NAHF	0.950 0.310	0.950

AL-Wiaam for Financial Investment	VWIF	0.350	
Bain Al-Nahrain Financial Investment	VMES	0.900	0.900
	Industry Sec	ctor	
Baghdad for Packing Materials	IBPM	2.800	2.800
National Furniture Industries	IHFI	2.300	2.300
Modern chemical industries	IMCI	100.000	100.000
	Agriculture So	ector	
Al-Ribas for Poultry and Fodder	AREB	_	_
Company Names	Code	Previous Average Price	Closing Price
	Banks Sect	or	
Babylon Bank	BBAY	0.070	0.070
	IndustrySec	tor	
Modern Construction Materials	IMCM	0.530	0.530
	Investment Se	ector	
AL- Batek Investment	VBAT	0.380	0.380
Alkhair for financial Investment	VKHF	0.200	0.200
	Hotels Sect	or	
Palestine Hotel	HPAL	21.520	21.500
Al-Sadeer Hotel	HSAD	29.000	29.000

Iraq Stock Exchange Suspended Companies

Al-Rajih Islamic Bank (BRAJ)	19/09/2021	The trading suspended for not produce the Annual disclosure for 2020 at closing price (1.000) ID.
North Bank (BNOR)	31/10/2022	The trading suspended by ISC decision at closing price (0.070) ID.

Iraq Stock Excha	inge News of listed companies Monday 10/6/2024
Companies News	
Tourist Village of Mosul dam (HTVM)	General Assembly Meeting will be hold on Friday 28/6/2024 at Al Mousil Modern Plaza Hall to discuss financial statement of 2023. Trading has been suspend on Monday 24/6/2024.
Gulf Insurance(NGIR)	General Assembly Meeting will be hold on Sunday 30/6/2024 at AlHunting Club to discuss reduce the board of Council Administration from seven to five and election new five . Trading has been suspend on Monday 24/6/2024 .
Alahliya For Insurance(NAHF)	General Assembly Meeting will be hold on Tuesday 2/72024 at the company to discuss financial statement of 2022, discuss the deficit, elect five members of Administration council, incresingin company capital from 7 billion to 15 billion according to (55/first). Trading has been suspend on Thursday 27/6/2024.
Region Trade Bank(BRTB)	General Assembly Meeting will be hold on Thursday $4/7/2024$ at Athe company to elect new seven board of Council Administration . Trading has been suspend on Wednesday $3/7/2024$.
out of trading	
Babil Animal&vegetable Products (ABAP)	General Assembly Meeting will be hold on Sunday 19/5/2024 at theAl Jadriya to discuss financial statement of 2021,2022, cash dividend, discuss the deficit Trading has been suspend on Thursday 7/12/2023.
Iraqi Land Transport (SILT)	General Assembly Meeting will be hold on Wednesday 6/3/2024 at the Trade Ministry VIP Hall to resign the current board of Administration and elect new five board of Administration .Trading has been suspend on Sunday 3/3/2024.
Ashur International Bank (BASH)	General Assembly Meeting will be hold on Wednesday 29/5/2024 at the Alriyada Station to discuss financial statement of 2022, cash dividend, elect seven members of Administration council. Trading has been suspend on Sunday 26/5/2024.
International Development Bank(E	General Assembly Meeting will be hold on Tuesday 4/6/2024 at the company Al Mansour Branch to discuss financial statement of 2023 ,cash dividend , increasing in company capital from 300 billion to 400 billion according to 56/ Fourth. Trading has been suspend on Tuesday 4/6/2024.
Cihan Islamic Bank (BCIH)	General Assembly Meeting will be hold on Friday 7/6/2024 at the company to discuss increasing in company capital according to 55/ First . Trading has been suspend on Tuesday 4/6/2024 .
Gulf Commercial Bank (BGUC)	General Assembly Meeting will be hold on Friday 7/6/2024 at Erbil / Armada Hotel to discuss financial statement of 2023. Trading has been suspend on Tuesday 4/6/2024.
National Islamic Bank (BNAI)	General Assembly Meeting will be hold on Satruday 8/6/2024 at the company to discuss financial statement of 2023, increasing in company capital from 301 billion to 351 billion according to 55/ First &second. Trading has been suspend on Tuesday 4/6/2024.
Ibdaa Al-Sharq Al-Awsat (SIBD)	General Assembly Meeting will be hold on Tuesday 11/6/2024 at the Iraqi Middle East Bank to resign the Auditors and elect new one . Trading has been suspend on Thursday 6/6/2024 .